HS3AB thru HS3MB

GOOD-ARK Electronics

3A,50-1000V High Efficient Rectifiers

Features

- Low leakage current
- Low forward voltage drop
- Glass passivated chip junction
- Moisture sensitivity: level 1, per J-STD-020
- Halogen-free according to IEC 61249-2-21 definition
- High temperature soldering guaranteed: 260 ℃/10 seconds





SMB (DO-214AA)

Applications

For use of fast switching rectification in lighting, cellular phone, portable device, power supplies and other consumer applications.

Maximum Ratings & Electrical Characteristics(TA=25°C unless otherwise noted)										
Parameter	Symbol	HS3AB	HS3BB	HS3DB	HS3FB	HS3GB	HS3JB	HS3KB	нѕзмв	Unit
Maximum repetitive peak reverse voltage	V_{RRM}	50	100	200	300	400	600	800	1000	V
Maximum RMS voltage	V _{RMS}	35	70	140	210	280	420	560	700	V
Maximum DC blocking voltage	V _{DC}	50	100	200	300	400	600	800	1000	V
Maximum average forward rectified current	I _{F(AV)}	3						Α		
Peak forward surge current,8.3ms single half sine-wave superimposed on rated load per diode	I _{FSM}	125					А			
Operating junction temperature range	TJ	-55 to +150				°C				
Storage temperature range	T _{STG}	-55 to +150						°C		

Thermal-Mechanical Specifications (TA=25°C unless otherwise noted)							
Parameter	Symbol	Тур	Unit				
Thermal Resistance, Junction to Ambient	Reja	85	°C /W				
Thermal Resistance, Junction to Case	Rejc	15	°C /W				
Thermal Resistance, Junction to Lead	R _{0JL}	20	°C /W				



HS3AB thru HS3MB GOOD-ARK Electronics

Electrical Specifications(Ta=25°C unless otherwise noted)													
Parameter	Symbol	Test Conditions	HS3AB	нѕзвв	HS3DB	HS3FB	HS3GB	HS3JB	нѕзкв	нѕзмв	Unit		
Forward Drop Voltage	VF	I _F =3A T _A =25℃	1.0				1.3		1.7				
		I _F =3A T _A =125℃		1.15							V		
Reverse leakage current @V _R	l _R	T _J =25℃	5								– uA		
		T₃=125°C	50										
Typical junction capacitance	Сл	4.0 V, 1 MHZ	27.3					pF					
Maximum reverse recovery time	trr	I _F =0.5A,	50							6			
		I _R =1.0A, I _{RR} =0.25A	50 75					nS					

Note:

1. Mounted on copper pad area of 0.2x0.2" (5.0 x 5.0mm) to each terminal.

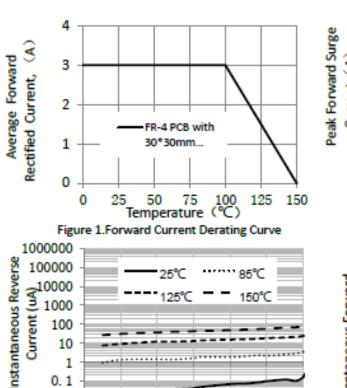
GOOD-ARK Electronics

Ratings and Characteristics Curves

(TA = 25°C unless otherwise noted)

1 0.1 0.01

0.001



Percent of Rated Peak Reverse Voltage (%)

60

80

100

120

40

20

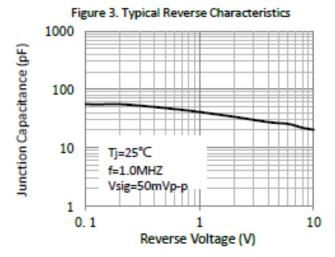


Figure 5. Typical Junction Capacitance

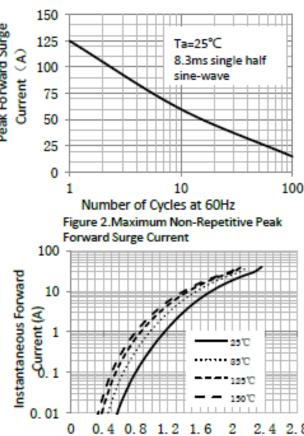


Figure 4. Typical Instantaneous Forward Characteristics

Instantaneous Forward Voltage (V)

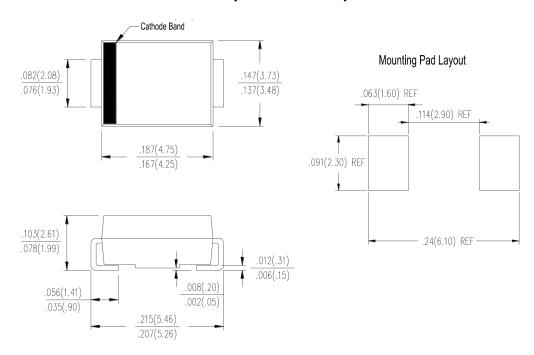


GOOD-ARK Electronics

Package Outline Dimensions

in inches (millimeters)

SMB (DO-214AA)



Revision History

Document Version	Date of release	Description of changes				
Rev.A	2021.06.01	Released Datasheet				
Rev.B	2023.10.13	Modify document format				



HS3AB thru HS3MB

GOOD-ARK Electronics

Disclaimers

These materials are intended as a reference to assist our customers in the selection of the Suzhou Good-Ark product best suited to the customer's application; they do not convey any license under any intellectual property rights, or any other rights, belonging to Suzhou Good-Ark Electronics Co., Ltd.or a third party.

Suzhou Good-Ark Electronics Co., Ltd. assumes no responsibility for any damage, or infringement of any third-party's rights, originating in the use of any product data, diagrams, charts, programs, algorithms, or circuit application examples contained in these materials.

All information contained in these materials, including product data, diagrams, charts, programs and algorithms represents information on products at the time of publication of these materials, and are subject to change by Suzhou Good-Ark Electronics Co., Ltd. without notice due to product improvements or other reasons. It is therefore recommended that customers contact Suzhou Good-Ark Electronics Co., Ltd. or an authorized Suzhou Good-Ark Electronics Co., Ltd. for the latest product information before purchasing a product listed herein. The information described here may contain technical inaccuracies or typographical errors. Suzhou Good-Ark Electronics Co., Ltd. assumes no responsibility for any damage, liability, or other loss rising from these inaccuracies or errors. Please also pay attention to information published by Suzhou Good-Ark Electronics Co., Ltd. by various means, including our website home page. (http://www.goodark.com)

When using any or all of the information contained in these materials, including product data, diagrams, charts, programs, and algorithms, Please be sure to evaluate all information as a total system before making a final decision on the applicability of the information and products. Suzhou Good-Ark Electronics Co., Ltd. assumes no responsibility for any damage, liability or other loss resulting from the information contained herein.

The prior written approval of Suzhou Good-Ark Electronics Co., Ltd. is necessary to reprint or reproduce in whole or in part these materials.

Please contact Suzhou Good-Ark Electronics Co., Ltd. or an authorized distributor for further details on these materials or the products contained herein.